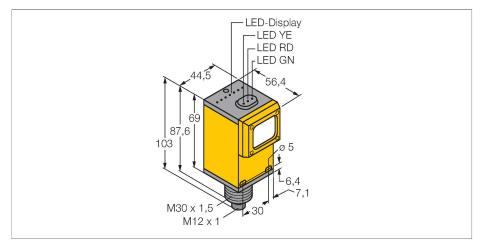
TURCK

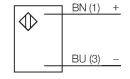
Q456EQ5 Photoelectric Sensor – Opposed Mode Sensor (Emitter)



Features

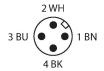
- Male M12 × 1
- Protection class IP67
- Male connector M12 × 1
- Operating voltage: 10...30 VDC

Wiring diagram



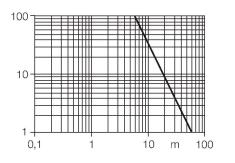
Technical data

Туре	Q456EQ5
ID no.	3038659
Optical data	
Function	Opposed mode sensor
Operating mode	Emitter
Light type	IR
Wavelength	880 nm
Range	060000 mm
Electrical data	
Operating voltage	1030 VDC
No-load current	≤ 50 mA
Readiness delay	≤ 0 ms
Mechanical data	
Design	Rectangular, Q45
Dimensions	Ø 30 x 56.4 x 44.5 x 102.6 mm
Housing material	Plastic, Thermoplastic material
Lens	plastic, Acrylic
Electrical connection	Connectors, M12 × 1, PVC
Number of cores	4
Ambient temperature	-40+70 °C
Protection class	IP67
Power-on indication	LED, Green
Excess gain indication	LED
Tests/approvals	
MTTF	67 years acc. to SN 29500 (Ed. 99) 40 °C
Approvals	CE, cURus, CSA



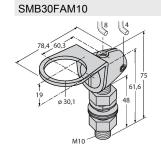
Functional principle

Opposed mode sensors consist of an emitter and receiver. They are installed opposite each other so that the light from the emitter is aimed directly at the receiver. When an object interrupts or weakens the light beam, the sensor switches. Opposed mode sensors are the most reliable photoelectric sensors for detection of opaque targets. An excellent contrast between light and dark conditions and an extremly high excess gain are typical of this sensing mode, thus allowing operation over larger distances and under difficult conditions. Excess gain curve Excess gain in relation to the distance



3032723

Mounting bracket, rectangular, stainless steel, for sensors with 30mm thread

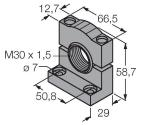


3011185

Mounting bracket, stainless steel, for M10 x 1.5 thread, thread length 30 mm $\,$

SMB30SC

3052521



Mounting bracket, PBT black, for sensors with 30 mm thread, rotatable